Salsbury Industries offers a complete line of quality lockers designed specifically for country clubs and clubhouses. Our country clubs and clubhouse lockers help keep your members and guests' belongings safe and secure. Constructed of premium quality materials, Salsbury lockers are available in various styles, sizes, colors and configurations to meet your specific needs. These lockers can be ordered by phone or online at www.lockers.com.







Designer Wood Series - 12" Wide





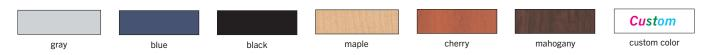
DESIGNER WOOD LOCKERS - 12" WIDE



- Constructed of industrial grade particleboard and covered with durable high pressure laminate.
- Ideal for country clubs and clubhouses, health clubs, spas and salons, sports and athletic facilities or wherever a professional environment is desired.
- 1 wide units come fully assembled while 3 wide units require minor assembly.
- All locker doors include heavy duty concealed hinges and a lift up handle and recessed hasp for added security.

TOP AND SIDE OPTIONS TOP AND SIDE OPTIONS Side panel with sloping hood with slopin

COLOR OPTIONS



Custom colors - 25% upcharge (minimum fifteen (15) frames) To view all colors visit: www.lockers.com/customdesignerlockers

LOCK OPTIONS / NUMBER PLATES



combination lock







ADA compliant lock with (2) keys and (2) ADA head keys



mbination



Electronic lock

(silver or black finish)

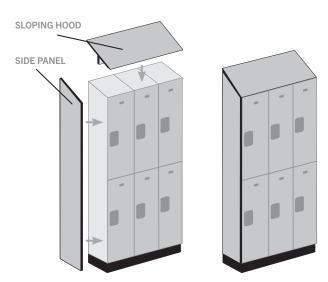


(silver or black finish)



Custom engraved number plates

DISPLAYED WITH OPTIONAL SIDE PANEL AND SLOPING HOOD



Online Resources


- Product Information
- 3D Revit / BIM Models
- Detailed Specifications
- Technical Drawings
- Augmented Reality (AR) Models
- Installation Instructions
- AutoCAD Drawings







Designer Wood Series - 15" Wide





DESIGNER WOOD LOCKERS - 15" WIDE

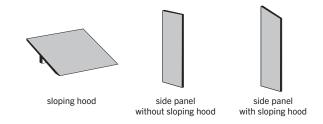


- Constructed of industrial grade particleboard and covered with durable high pressure laminate.
- Ideal for country clubs and clubhouses, health clubs, spas and salons, sports and athletic facilities or wherever a professional environment is desired.
- 25% wider than 12" wide designer lockers (locker doors are 15" wide x 3/4" deep).
- All locker doors include heavy duty concealed hinges and a lift up handle and recessed hasp for added security.


CONFIGURATIONS



TOP AND SIDE OPTIONS



COLOR OPTIONS



Custom colors - 25% upcharge (minimum fifteen (15) frames) To view all colors visit: www.lockers.com/customdesignerlockers

LOCK OPTIONS / NUMBER PLATES



combination lock







keys and (2) ADA head keys













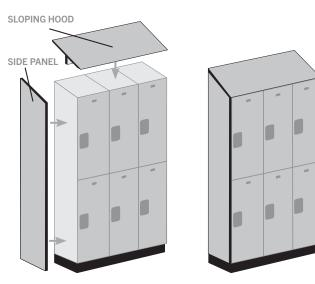


(silver or black finish)



number plates

DISPLAYED WITH OPTIONAL SIDE PANEL AND SLOPING HOOD



Online Resources

Product Information

(silver or black finish)

- 3D Revit / BIM Models
- Detailed Specifications
- Technical Drawings
- · Augmented Reality (AR) Models
- Installation Instructions
- AutoCAD Drawings







Designer Wood Series - 18" Wide





DESIGNER WOOD LOCKERS - 18" WIDE



- Constructed of industrial grade particleboard and covered with durable high pressure laminate.
- Ideal for country clubs and clubhouses, health clubs, spas and salons, sports and athletic facilities or wherever a professional environment is desired.
- 50% wider than 12" wide designer lockers (locker doors are 18" wide x 3/4" deep).
- All locker doors include heavy duty concealed hinges and a lift up handle and recessed hasp for added security.

CONFIGURATIONS TOP AND SIDE OPTIONS side panel without sloping hood with sloping hood

COLOR OPTIONS



Custom colors - 25% upcharge (minimum fifteen (15) frames) To view all colors visit: www.lockers.com/customdesignerlockers

LOCK OPTIONS / NUMBER PLATES



combination lock





keys and (2) ADA head keys









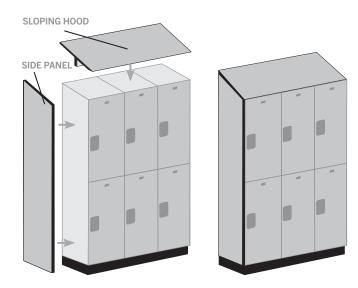






Flectronic lock Resettable combination lock (silver or black finish) (silver or black finish)

DISPLAYED WITH OPTIONAL SIDE PANEL AND SLOPING HOOD



Online Resources

- Product Information
- 3D Revit / BIM Models
- Detailed Specifications
- Technical Drawings
- · Augmented Reality (AR) Model
- · Installation Instructions
- AutoCAD Drawings







Custom Designer Series



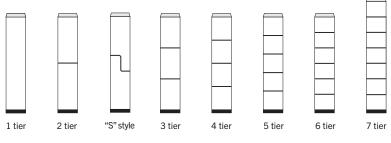


CUSTOM DESIGNER LOCKERS

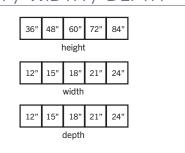


- Constructed of industrial grade particleboard and covered with durable high pressure laminate.
- Ideal for country clubs and clubhouses, health clubs, spas and salons, sports and athletic facilities or wherever a professional environment is desired.
- Custom designer lockers are available in six (6) standard designer colors (gray, blue, black, maple, cherry and mahogany) or a wide variety of custom colors.
- Minimum order of fifteen (15) frames.

CONFIGURATIONS




HEIGHT / WIDTH / DEPTH



COLOR OPTIONS













Custom colors - 25% upcharge (minimum fifteen (15) frames) To view all colors visit: www.lockers.com/customdesignerlockers

LOCK OPTIONS / NUMBER PLATES







ADA compliant lock with (2)



Combination









(silver or black finish)



Custom engraved

Custom Designer Lockers in 5 Easy Steps

- 1) Specify # of Tiers
- 2) Specify Height, Width and Depth
- 3) Specify Color
- 4) Specify Options
- 5) Submit for Price Quotation

Email: customlockers@lockers.com

Phone: 1.800.562.5377 Fax: 1.800.562.5399

www.lockers.com/customdesignerlockers

Online Resources

Product Information

(silver or black finish)

- 3D Revit / BIM Models
- Detailed Specifications
- Technical Drawings
- Augmented Reality (AR) Models
- Installation Instructions
- AutoCAD Drawings







MANUFACTURING SINCE 1936

The Industry Leader in Quality Lockers



ORDER FACTORY DIRECT

Large Inventory and Fast Shipping











SALSBURY INDUSTRIES



Contact us to learn more about Salsbury Country Clubs and Clubhouse Lockers!





Salsbury Industries 18300 Central Avenue Carson CA 90746-4008 phone:1.800.562.5377fax:1.800.562.5399phone:1.323.846.6700fax:1.323.846.6800

email: salsbury@lockers.comwebsite: www.lockers.com



